
# **D1-13**





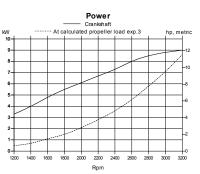
#### **Technical Data**

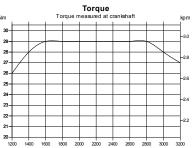
Engine designation	D1-13
Crankshaft power, kW (hp)	9.0 (12.2)
Propeller shaft power, kW (hp)	8.6 (11.8 )
Engine speed, rpm	2800-3200
Displacement, I (in <sup>3</sup> )	0.51 (31)
Number of cylinders	2
Bore/stroke, mm (in.)	67/72 (2.64/2.83)
Compression ratio	23.5:1
Dry weight with reverse gear MS15A/MS15L, kg (lb)	111/111 (245/245)
Dry weight with saildrive 130S, kg (lb)	126 (278)
Emission compliance	BSO, EU RCD Stage II, US EPA Tier 3
Rating	R5*

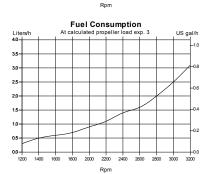
Technical data according to ISO 8665. With fuel having an LHV of 42700 kJ/kg and density of 840 g/liter at 15 °C (60 °F).

Merchant fuel may differ from this specification which will influence engine power output and fuel consumption.

\*R5. For pleasure craft applications









### **D1-13**

#### **Technical description:**

#### Engine block and head

- Cylinder block and cylinder head manufactured from high grade cast iron. Crankcase features a rigid tunnel block design.
- Chrome molybdenum forged crankshaft, statically and dynamically balanced with integral counterweights. Pistons are cast from high silicon aluminum, are heat treated and fitted with two cast iron, chromium faced compression rings and a single oil ring.
- Replaceable, hardened valve seats
- Elastic coupling on flywheel

#### Engine mounting

Tuned front and rear cushion-type rubber mounts. Adjustable.

#### Lubrication system

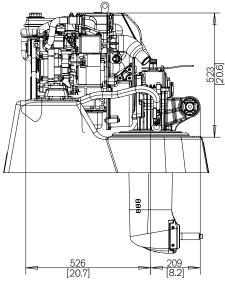
- Spin-on fullflow oil filter
- Separate oil scavenger pipe
- Closed circuit crankcase ventilation
- One top and one side oil filling position •

#### Fuel system

- · Flange mounted, cam driven in-line injection amua
- Feed pump with hand primer
- Spin-on type fine fuel filter
- Auxiliary stop button on engine

#### Dimensions D1-13/MS15A/130S

#### Not for installation



#### More information

Contact your nearest Volvo Penta dealer for more information about Volvo Penta engines and optional equipment/accessories or go to www.volvopenta.com

#### Exhaust system

Freshwater cooled exhaust manifold and seawater cooled exhaust elbow

#### Cooling system

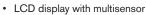
- Freshwater cooling system governed by thermostat
- Tubular heat exchanger with integral expansion tank
- Easily accessible sea water pump and impeller

#### Electrical system

- 12V corrosion-protected electrical system
- 14V/115A marine alternator
- Charging regulator with electronic sensor for voltage drop compensation
- Glow plugs for excellent cold starting
- Electric starter motor
- Electrical stop function •
- Extension cable harness with plug-in connection available in various lengths
- **EVC** instruments

#### Start/stop panel

- Tachometer with alarms and engine hour counter
- Options:
- Separate instruments for:
- Fuel level



NMEA interface presenting engine data on chart plotters

#### Choice of transmissions:

- · Housing of gravity die-cast aluminum alloy
- Mechanical multiple-disc clutch shift
- Safety coupling with built-in overload protection

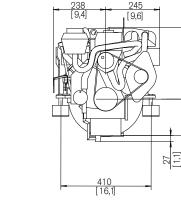
#### MS15A - reverse gear with 8° down angle output.

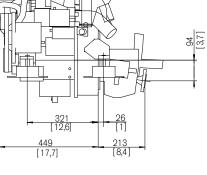
- Ratio 2.14:1/1.95:1 (RH/LH) and 2.63:1/1.95:1 (RH/LH).
- MS15L reverse gear with straight output. Ratio 2.14:1/1.95:1 (RH/LH) and 2.63:1/1.95:1 (RH/LH).
- S-drive 130S and 130SR for reverse installation of engine. Ratio 2.19:1.

#### Accessories

- Engine controls and steering systems
- Battery and battery switches
- Hot water systems
- Separate expansion tanks
- Cooling water seacocks, strainers and hoses
- Exhaust systems and hull fittings
- . Fuel systems including filters, pipes etc.
- Propeller shaft systems and propellers
- Chemical products paints, oils, cleaners etc.

28





Download the Volvo Penta dealer locator App for your IPhone or Android



Not all models, standard equipment and accessories are available in all countries. All specifications are subject to change without notice. The engine illustrated may not be entirely identical to production standard engines.

VOLV PENTA

## - Temperature - Voltage

IOS